



These specification details do not apply to any particular product which is supplied or offered for sale. The manufacturers reserve the right to vary their specifications, including colours, with or without notice and at such times in such manner as they think fit. Major as well as minor changes may be involved. Every effort, however, is made to ensure the accuracy of the particulars contained in this brochure. This publication shall not constitute in any circumstances whatsoever an offer by the Company to any person. All sales are made by the Distributor or Dealer concerned subject to and with the benefit of the standard Conditions of Sale and Warranty given by the Distributor or Dealer, copies of which may be obtained from them on request. This publicity material applies to the UK only Trade Descriptions Act (1968). Whilst efforts are made to ensure specification accuracy, brochures are prepared and printed several months in advance of distribution and consequently cannot always immediately reflect either changes in specification or in some isolated cases the provision of a particular feature. Customers are always advised to discuss specification details with the supplying Dealer especially if your model selection is dependent upon one of the features advertised.

Honda (UK) - Cars Cain Road, Bracknell, Berkshire, RG12 1HL. Honda Contact Centre - Telephone: 0845 200 8000 www.honda.co.uk A division of Honda Motor Europe Ltd. No. 857969 Registered in England and Wales Part No: CAR-CR-V-01/19 Issue Date: 01/19



Honda sources paper responsibly from manufacturers within the EU. Please don't bin me, pass me onto a friend or recycle me.









INNER CALM

The CR-V's interior has been designed to maximise a feeling of connection between you and the car. Clean lines provide a sense of space, enhanced by contrasting materials with beautifully crafted finishes. The controls have been positioned to be intuitive and simple, so although you are surrounded by clever technology, it's never intrusive.

Thanks to our Active Noise Control, which is standard across the range, the interior is a quiet and calm environment. It's also extremely comfortable with four-way power lumbar support for the heated front seats with the availability of heated rear seats and a heated steering wheel*.

Ensuring every journey is taken in the upmost comfort and relaxation.





APPLE CarPlay AND ANDROID AUTO™*∆

You can seamlessly integrate your Android phone or iPhone to the Honda CONNECT infotainment system with 7" touchscreen allowing you to make calls, listen to music or send and receive messages.



HEAD-UP DISPLAY∆[†]

The augmented reality head-up display projects key information, so the driver can see the data without looking away from the road.



HEATED FRONT AND REAR SEATS△

We believe everyone who travels in the new CR-V should be made to feel warm and comfortable. That's why we offer heated rear seats as well as front.



Enjoy the feeling of a warm steering wheel on a cold day. It's little details like this that make driving the CR-V a pleasure.



MULTI-ANGLE REAR-VIEW CAMERA $^{\!\vartriangle}$

Engage reverse and the rear-view camera automatically comes to life on the 7" Honda CONNECT screen.



We have developed a whole range of technologies to make driving the new CR-V a truly engaging experience. The new head-up display system projects essential information within your sight line, so you don't need to take your eyes off the road; whilst comprehensive driving data is clearly displayed in the Intelligent Multi Information Display and can be accessed through your steering wheel controls.

A centrally mounted 7" full colour touchscreen infotainment system Honda CONNECT*, can neatly link to your smartphone so now you can access apps, contacts, emails, music streaming and more. Keeping you connected to your world and the things you love.

"Honda CONNECT available as standard on SE, SR and EX grades only. Connectivity for Aha" app (including internet radio) and for internet browsing is through WiFi tethering or Mobile WiFi Router. Data usage and roaming charges may result from using applications on Honda CONNECT. We recommend you check your mobile phone subscribed package. Internet browsing function can only be used when the car is stationary. Only iPhone 5 or newer with 105 8.4 or later are compatible with Apple CarPlay. Apple CarPlay features, applications and services may not be available in all areas and are subject to change. To use Android Auto", you need to download the Android Auto" app from Google Play" to your smartphone. Only Android 5.0 (Lollipop) or later versions are compatible with Android Auto". Android Auto" availability is subject to change and may vary based on geographical location. Apple CarPlay is a trademark of Apple Inc., registered in the U.S. and other countries.

^aFor more information on which grades these and other features are available on, please refer to specification pages 49-56.

*Image is shown for illustration purposes only. In the UK the head-up display will be in mph.







HANDS-FREE ACCESS POWER TAILGATE*

The automatic tailgate is operated by passing your foot under the rear bumper.

Perfect for when you have your hands full.



SEVEN SEAT OPTION[†]

A clever use of interior space provides the option of a third row of seats, which gives you the flexibility to carry up to seven people. When not required, these seats fold-away to provide maximum boot space.

*Available on EX grade. †Available on SE and SR grades.



YOUR SPACE

1 97

You pack a lot into your life, so we wanted to design an interior that could fit it all in. The new CR-V provides a flexible and practical space, full of clever storage ideas, generous amounts of legroom and a large boot capacity of over 1,700 litres with the rear seats folded. It has also been designed to make your life easier, with convenient features such as a hands-free access tailgate*, one-motion folding seats and a flat boot floor to maximise loading. If you need to carry more than five people, no problem as the CR-V now gives you the option of seven seats*.

DYNAMIC DRIVE

The new CR-V is powered by our latest high-technology 1.5 VTEC TURBO petrol engine, which provides the perfect balance between performance and efficiency. It can be specified with a crisp 6-speed manual gearbox (173PS) or with an advanced 7-speed CVT (193PS) transmission. When you choose the CVT version you have the facility to drive the car in a relaxed, fully automatic mode or, if the mood takes you, to change gear using the racing car-inspired, steering wheel mounted, paddle shift.

Underneath we've designed a lightweight chassis to be the most sophisticated ever created for CR-V, complemented by our new MacPherson strut front suspension and multi-link rear set-up. Together they ensure an agile drive with excellent levels of comfort.





THINKING POWER

i-MMD technology provides a responsive, smooth and efficient driving experience, seamlessly delivering optimum power by automatically switching between three driving modes:

Electric Drive, Hybrid Drive and Engine Drive.

Put simply, Electric Drive is when the car is running silently on pure electricity and drawing its power from the battery via a drive motor; this mode will usually be used when accelerating from standstill or during low speed cruising. In Hybrid Drive, both the petrol engine and electric motors are sharing the work, for example when accelerating at speed. Engine Drive, as the name implies, is when the petrol engine is directly powering the car - such as during sustained high-speed motoring. i-MMD's winning hand is that as well as using the petrol engine to generate electricity, it can harvest otherwise wasted energy to recharge the battery, meaning you'll never have to plug your CR-V Hybrid in to the mains.

To help you monitor your energy use, a unique Driver Information Interface screen displays the current drive status and the power source being used. Clear graphics show the power-flow and battery charge status, so you can just concentrate on enjoying the drive. After all, the CR-V has been engineered to drive as efficiently as possible.



HELPFUL TECHNOLOGY

A great deal of engineering has gone into keeping you and your passengers safe. In fact, clever technology is always at work while you drive and often you'll never know it's there.

BLIND SPOT INFORMATION

This clever device makes lane changes and overtaking safer, warning you when vehicles are detected in your blind spot by illuminating a light in your door mirror.

CROSS TRAFFIC MONITOR△

When reversing, the Cross Traffic Monitor can detect approaching vehicles from either side and warns you of imminent danger.

EMERGENCY CALL (E-CALL)

An emergency call (SOS) switch is located within easy reach, adjacent to the rear view mirror. In the event of an emergency, help can be summoned at the touch of a button.



ALL WHEEL DRIVE

The electronically controlled real time AWD with Intelligent Control System has been designed to automatically step in when loss of traction is detected.

For instance, the system can detect when the CR-V is climbing a hill and send greater power to the rear wheels. When this extra torque is no longer required, the multi-plate clutch automatically disconnects the propeller shaft from the rear differential, saving fuel.





HONDA SENSING

Honda SENSING is one of the most advanced safety technology suites available and is standard across the range.

COLLISION MITIGATION BRAKING SYSTEM

If there is the possibility of a collision with a vehicle or a pedestrian this feature will alert you to the danger, as well as reducing your speed to help minimise the severity of any impact.

LANE DEPARTURE WARNING

If the car moves out of its lane without you activating the indicator, then alerts will flash and sound, to help bring your attention to correcting the lane drift.

ROAD DEPARTURE MITIGATION

A windscreen mounted camera detects whether the car is veering off the road and uses the Electric Power Steering to apply subtle corrections to keep your vehicle in its lane. In certain conditions, it can also apply braking force.

LANE KEEP ASSIST

Helps keep you in the middle of your lane, providing a less stressful driving experience by reducing the need for steering correction movements and driving effort on the motorway.

INTELLIGENT-ADAPTIVE CRUISE CONTROL

This feature detects if a vehicle driving in an adjacent lane intends to cut in front of you and adjusts the speed of your CR-V in advance. It also helps you maintain the distance between you and the car in front, so you don't have to change your speed.

ADAPTIVE CRUISE CONTROL WITH LOW-SPEED FOLLOWING*

This function maintains a set cruising speed and following distance relative to the vehicle in front of you. If the detected vehicle comes to a stop, the function will decelerate and stop your vehicle without you having to keep your foot on the brake. Once the car in front starts moving again simply tap the accelerator to resume the operation.

TRAFFIC SIGN RECOGNITION

The Traffic Sign Recognition system identifies traffic signs and relays this information to you via a visual display. Two signs can be displayed at any one time.

INTELLIGENT SPEED LIMITER

Cleverly combines the existing adjustable speed limiter function with the Traffic Sign Recognition system to automatically set the speed limit to that which the Traffic Sign Recognition system detects.









S

- ♦ 17" Alloy Wheels
- ◆ 18" Alloy Wheels (Hybrid Only)
- ◆ Driver SRS, Passenger SRS, Side (Front) and Side Curtain Airbags
- ◆ Anti-lock Braking System and Brake Assist
- ◆ Electric Parking Brake with Automatic Brake Hold
- ◆ Dusk Sensing Auto Lights
- ◆ Headlight Auto On/Off Timer (Coming Home/Leaving Home Function)
- ◆ LED Daytime Running Lights
- ◆ LED Headlights
- ◆ Electric Adjustable and Heated Mirrors
- ◆ Vehicle Stability Assist
- ◆ Trailer Stability Assist*
- ◆ Hill Start Assist
- ◆ Idle Stop
- ◆ Forward Collision Warning
- ◆ Lane Keep Assist System
- ◆ Lane Departure Warning◆ Road Departure Mitigation
- Rodu Departure Miligatio
- ◆ Intelligent Speed Limiter
- ◆ Agile Handling Assist
- ◆ Deflation Warning System
- ◆ Emergency Stop Signal
- ◆ Collision Mitigation Braking System
- ◆ Traffic Sign Recognition
- ◆ Security Alarm System and Immobiliser

1.5 VTEC TURBO 173PS 2WD

6-Speed Manual Transmission

184PS 2WD eCVT

2.0 Hybrid i-MMD

- ◆ Econ Mode
- ◆ Tilt And Telescopic Multi-Function Steering Wheel
- ◆ Fabric Upholstery
- ◆ One Motion 60/40 Split Fold Rear Seat
- ◆ Driver Seat Manual Height Adjust
- ◆ Driver Power Lumbar Support
- ◆ Climate Control Single Auto A/C
- ◆ Intelligent-Multi Information Display
- ◆ Adaptive Cruise Control/Intelligent-Adaptive Cruise Control
- ♦ 5" Monitor Audio with DAB Digital Radio
- ♦ 8 Speakers
- ◆ Steering Wheel Remote Audio Controls
- ♦ Bluetooth™ Hands Free Telephone
- ◆ 1 x USB Connection
- ◆ Front Instrument Panel, Centre Console and Boot Accessory Sockets
- ♦ Wood Style Instrument Panel Garnish
- ◆ Tonneau Cover









7-Speed CVT

Automatic Transmission

In addition to features available on the S grade, the features on the SE grade include:

- ♦ 18" Alloy Wheels
- ◆ Front Halogen Fog Lights
- ◆ Rain Sensing Auto Wipers
- ◆ Electrically Retractable Door Mirrors
- ◆ Dual Automatic Climate Control
- Parking Sensors (Front and Rear)
- ◆ Rear View Camera
- ◆ Auto Dim Rear View Mirror
- ◆ Low Speed Following[△]
- ◆ Paddle Shift[∆]
- ◆ Leather Steering Wheel
- ◆ Leather Shift Knob
- ◆ Honda CONNECT with Garmin Navigation: 7" Touchscreen, AM/FM/DAB Digital Radio, Apple CarPlay, Android Auto™, Internet Radio, Aha™ App Integration and Internet Browsing*
- ♦ 9 Speakers (5 Seats Only)
- ◆ 2 x Front USB Connections
- ◆ 2 x Rear USB Connections (Charge Only)

1.5 VTEC TURBO 1.5 VTEC TURBO 2.0 Hybrid i-MMD 173PS 2WD/AWD 193PS AWD

6-Speed Manual Transmission

184PS 2WD/AWD

eCVT

♦ 7 seats (AWD Only)[†]

*Connectivity for Aha" app (including internet radio) and for internet browsing is through WiFi tethering or mobile WiFi Router. Data usage and roaming charges may result from using applications on Honda CONNECT. We recommend you check your mobile phone subscribed package. Internet browsing function can only be used when the car is stationary. Only iPhone 5 or newer with iOS 8.4 or later are compatible with Apple CarPlay. Apple CarPlay features, applications and services may not be available in all areas and are subject to change. To use Android Auto™, you need to download the Android Auto™ app from Google Play™ to your smartphone. Only Android 5.0 (Lollipop) or later versions are compatible with Android Auto[®]. Android Auto[®] availability is subject to change and may vary based on geographical location. Apple CarPlay is a trademark of Apple Inc., registered in the U.S. and other countries.

⁴Only available on versions equipped with CVT automatic transmission.

⁺7 seats are only available with VTEC TURBO engines.

For full specifications, please refer to pages 49-56.

Images are shown for illustration purposes only and show a left hand drive vehicle. In the UK, the CR-V will be a right hand drive vehicle.









In addition to features available on the SE grade, the features on the SR grade include:

- ◆ LED Front Fog Lights
- ◆ Roof Rails
- Privacy Glass
- ◆ Leather Upholstery
- ◆ Front Heated Seats
- ◆ Passenger Power Lumbar Support
- ◆ Ambient Light (Driver/Passenger Footwell/Door Handle)
- ◆ Passenger Seat Manual Height Adjustment
- ◆ Smart Entry and Start
- ◆ De-icer for windscreen wipers (Prevents wipers sticking)
- ♦ Blind Spot Information and Cross Traffic Monitor
- ◆ Active Cornering Lights

Optional:

◆ 7 seats (AWD Only)[†]

 1.5 VTEC TURBO
 1.5 VTEC TURBO
 2.0 Hybrid i-MMD

 173PS AWD
 193PS AWD
 184PS 2WD/AWD

6-Speed Manual Transmission

eCVT

7-Speed CVT

Automatic Transmission

†7 seats are only available with VTEC TURBO engines. For full specifications, please refer to pages 49-56.

Images are shown for illustration purposes only and show a left hand drive vehicle. In the UK, the CR-V will be a right hand drive vehicle.







In addition to features available on the SR grade, the features on the EX grade include:

- ◆ 19" Alloy Wheels
- ◆ 18" Alloy Wheels (Hybrid Only)
- ◆ Panorama Glass Roof (Opening)
- ♦ Head-up Display
- ◆ Heated Steering Wheel
- ◆ Rear Heated Seats
- ◆ Hands Free Access Power Tailgate
- ◆ Driver Power Seat Adjust (8 Way) with Driver Memory

6-Speed Manual Transmission

 1.5 VTEC TURBO
 1.5 VTEC TURBO
 2.0 Hybrid i-MMD

 173PS AWD
 184PS AWD

 6-Speed Manual
 7-Speed CVT
 eCVT

Automatic

Transmission

For full specifications, please refer to pages 49-56.

Images are shown for illustration purposes only and show a left hand drive vehicle. In the UK, the CR-V will be a right hand drive vehicle.





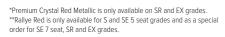
LIVE LIFE IN COLOUR

Each colour has been created to complement the CR-V's styling perfectly. All you need to do is choose your favourite.









Models shown are 1.5 VTEC TURBO EX.

Images are shown for illustration purposes only and show a left hand drive vehicle. In the UK, the CR-V will be a right hand drive vehicle.



COSMIC BLUE METALLIC RALLYE RED** MODERN STEEL METALLIC LUNAR SILVER METAL



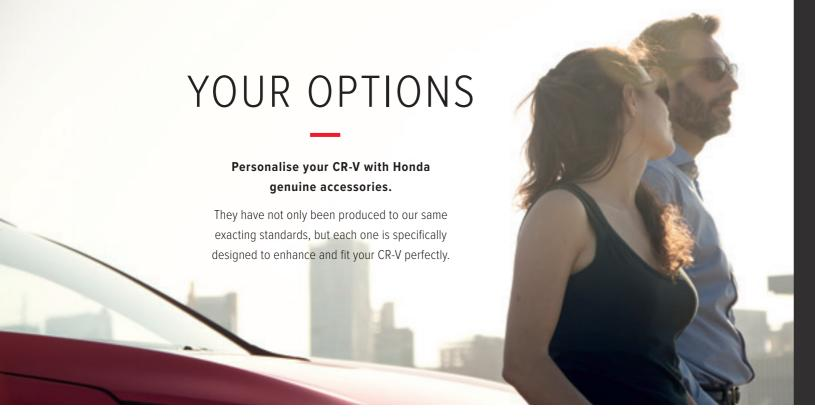
YOUR UPHOLSTERY

Choose from our selection of high quality cloth and premium leather. Designed to complement the elegant interior of your CR-V and of course to make you feel comfortable, however long the journey.

	BLACK FABRIC	BLACK LEATHER	IVORY LEATHER*
	•		
SE	•		
SR		*	•
X		*	*

"Ivory leather only available on 5 seat models with these body colours: Crystal Black Pearl; Modern Steel Metallic; Premium Crystal Red Metallic and Premium Agate Brown Pearl.





CARGO PACK

If you frequently transport luggage or specialised equipment, the Cargo Pack will help keep it organised and secure. Pack contains: Premium Boot Organiser, Bumper Step Protector and Boot Sill Decorations.





AERO PACK

The Aero Pack gives your car a more sophisticated, dynamic look with a combination of refined, body coloured features. Pack contains: Front Aero Bumper, Rear Aero Bumper, Running Boards and a Tailgate Spoiler.

Image includes 19" CR1901 alloy wheels. Sold separately.



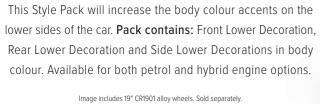
PREMIUM PACK

The Premium Pack is a collection of accessories stylishly designed to protect your car from scrapes, scratches, mud and sand. Pack contains: Side Body Protectors, Doorstep Garnishes, Elegance Carpet Mats and Front & Rear Mud Guards.

Image includes 18" CR1801 alloy wheels. Sold separately.



STYLE PACK

















FRONT AND REAR LOWER DECORATIONS

The Front and Rear Lower Decorations, standard on the car, get a body colour finish and maximise the premium feel and refinement.

SIDE LOWER DECORATION

These smart and stylish decorations give your CR-V a robust, muscular look. They are finished in body colour to complement the Front and Rear Lower Decoration on the standard bumper.

SILVER INTERIOR PANELS

Finished in high quality, subtly textured silver, these interior panels give your CR-V a sleek contemporary look. Pack contains: Front Dashboard Panels, Centre Console Panels, Front Door Panels and Rear Door Panels.







ILLUMINATION PACK

The Illumination Pack uses a combination of lights to improve practicality and create an ambient atmosphere. **Pack contains:** Front Ambient Footlights and Illuminated Doorstep Garnishes.

RUNNING BOARDS

If you want to enter or exit your car more easily, choose our running boards.

They are designed to fully integrate with the sleek design of your CR-V and are finished in aluminium with black details or in a full black finish to add an extra touch of class to your car.



MIRROR CAPS

Enhance the individuality of your CR-V with these Asphalt Silver Mirror Caps. Designed to replace the existing ones. **Kit contains:** Two Mirror Caps.



SIDE LOWER DECORATIONS - SILVER

These smart and stylish decorations give your CR-V a robust, muscular look. They are finished in Asphalt Silver to complement the front and rear lower decoration on the standard bumper.

Kit contains: two parts per side.



Accentuate the exterior look of your car with an attractive tailgate decoration. The distinctive chrome look adds a little extra style and sophistication to your CR-V.



TAILGATE SPOILER

Add an extra competitive and sporty edge to the back of your CR-V with a "floating style" tailgate spoiler.









PUDDLE LIGHTS

These LED Puddle Lights create an effective, small pool of light just underneath the front doors, illuminating the area beside the car. Only in combination with the running boards.

WINDSHIELD COVER

This windshield cover acts as a shield against the elements and will also protect the mirrors and front side windows from heavy weather when your car is parked outside. It features the CR-V logo.

TOW BAR WITH 13-PIN TRAILER HARNESS

With this new tow bar system, you can pull your trailer or carry bikes with ease. Maximum towing capacity: 2000kg depending the transmission type. Maximum vertical load: 100kg. The 13-pin socket is integrated in the tow bar. An optional 12V battery line provides continuous power to your trailer. Available in Fixed, Detachable or Retractable variants.

DOOR VISORS

These door visors are mounted on the top of the front and rear doors and smoothly deflect the air streams.

Kit contains: a set of four visors.



PREMIUM BOOT ORGANISER

This innovative boot organiser enables you to organise your car's boot space and prevent items from moving around when driving.



BOOT TRAY

Perfectly shaped to fit your car's rear storage space, this waterproof anti-slip boot tray with raised edges and CR-V logo, will protect the boot from dirt and scratches*.

*Boot floor must be in the highest position.



18" CR1801 ALLOY WHEEL


This alloy comes with Gunpowder Black windows and a diamond cut A-surface with a shiny clear coat.



19" CR1901 ALLOY WHEEL

This alloy comes with Rombo Silver windows and a diamond cut A-surface with a matte clear coat.










BUMPER STEP PROTECTOR

Constantly loading and unloading the boot can cause annoying scratches; so protect your car's bodywork with this neat bumper step protector.



BOOT SILL DECORATIONS

A practical and stylish accessory for the boot, which protects against scratches and marks. These stainless steel parts with an attractive brushed finish fit perfectly onto the boot's exterior lining.



DOG GUARD

The dog guard keeps your pets safe by separating the rear passenger area from the luggage compartment. It's a must for those who have pets and fits perfectly between the rear seat and the roof interior.

COAT HANGER KIT

Keep your clothes smart and crease-free with this coat hanger. It easily fits to the included headrest base so you can hang your coat, jacket or suit.



THULE ROOFBOX 410L

This sturdy Thule Motion M type waterproof box is certified by Honda and gives you an extra 410 litres of storage space. Finished in black, it features a Power-Click system for easy mounting, an anti-theft lock and dual side opening. Its dimensions are 175cm long, 86cm wide and 46cm high.



CHILDSEATS

Honda genuine childseats offer superior protection for your child from birth to 12 years. There are two installation options: ISOFix or 3-point seatbelt fixation.



ELEGANCE FLOOR MATS

These elegant and comfortable fitted tufted carpets have a black woven binding and embroidered CR-V emblem. Kit contains: Front and Rear Mats.

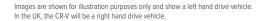
Suitable for both five and seven seat models.



TABLET HOLDER KIT

This tablet holder, with the headrest base, fits any tablet with dimensions varying from 7 to 11.6 inches. It has a neat tiltable feature so it can be adjusted to the best viewing position too.









BOOT MAT

Keep the boot area clean and free from dirt and scratches.

This boot mat is designed to fit perfectly in the area that needs the most protection. It's a Graphite Black needle felt carpet with black woven binding.



This specially designed horizontal boot net is fixed to the standard boot hooks and keeps your luggage secured safely in place as you drive.

FRONT AND REAR LIPPED RUBBER MATS


These rubber mats, with raised edges, are made to protect the front and rear footwells and feature the CR-V logo.

They are tough yet easy to clean.

Front and rear mat kits available separately. Kit contains: two mats.



In combination with cross bars, these roof rails expand your car's carrying capacity. They have a maximum roof capacity of 75kg.



THULE ROOF BICYCLE RACK

Take your bicycles with you by adding this roof bicycle rack with an anti-theft locking device and an easy-to-use self-adjusting frame (maximum of three bicycles).



THULE BICYCLE CARRIER - EASYFOLD

This Thule bicycle carrier, which is certified by Honda, carries two bicycles and is easy to install. It has a tilting function for easy boot access and an anti-theft locking system. It comes with a 13-pin connector and requires a 13-pin trailer harness or a 7 to 13-pin adapter.



SKI AND SNOWBOARD RACK

Easy-to-use ski holder for three or four pairs of skis (depending on the size of the skis) or one snowboard. The skis or snowboard are securely fastened between two rubber profiles that protect the equipment and can easily be fitted without tools. It can be locked and weighs 3.6kg.

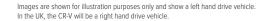


CROSS BARS

These cross bars comply with Honda's stringent safety requirements. They need to be combined with roof rails and have a maximum carrying capacity of 75kg or three bicycles.

Kit contains: Cross Bars and Storage Bag.







Part		S	S	SE	SE	SE	SE	SE	SR	SR	SR	SR	EX	EX
Part	Engine	1.5 VTEC TURBO 2WD Manual	2.0 i-MMD 2WD eCVT	1.5 VTEC TURBO 2WD Manual	2.0 i-MMD 2WD eCVT	1.5 VTEC TURBO AWD Man / CVT	2.0 i-MMD AWD eCVT	1.5 VTEC TURBO AWD Man / CVT	1.5 VTEC TURBO AWD Man / CVT	2.0 i-MMD 2WD eCVT	1.5 VTEC TURBO AWD Man / CVT	2.0 i-MMD AWD eCVT	1.5 VTEC TURBO AWD Man / CVT	2.0 i-MMD AWD eCVT
Page														5 Seats Hybrid (Petrol)
Performance			, , ,											
Performance 19	Valve Train	4 Valves	4 Valves	4 Valves	4 Valves	4 Valves	4 Valves	4 Valves	4 Valves	4 Valves	4 Valves	4 Valves	4 Valves	4 Valves
Performance	Emission Standard	Euro 6	Euro 6	Euro 6	Euro 6	Euro 6	Euro 6	Euro 6	Euro 6	Euro 6	Euro 6	Euro 6	Euro 6	Euro 6
	Fuel Required	Unleaded (95)	Unleaded (95)	Unleaded (95)	Unleaded (95)	Unleaded (95)	Unleaded (95)	Unleaded (95)	Unleaded (95)	Unleaded (95)	Unleaded (95)	Unleaded (95)	Unleaded (95)	Unleaded (95)
Page	Performance													
Part	Engine Maximum Power (kW@rpm)	127@5600	107@6200	127@5600	107@6200		107@6200			107@6200		107@6200		107@6200
	Engine Maximum Power (PS@rpm)	173@5600	145@6200	173@5600	145@6200		145@6200			145@6200		145@6200		145@6200
Secrit Motor Max Torque (Perm) 3 3 3 3 3 3 3 3 3	Engine Maximum Torque (Nm@rpm)		175@4000	220@1900- 5000	175@4000	5000 / 243@2000-	175@4000	5000 / 243@2000-	5000 / 243@2000-	175@4000	5000 / 243@2000-	175@4000	5000 / 243@2000-	175@4000
	Electric Motor Max Power (kW [PS])	-	135[184]	-	135[184]	-	135[184]	-	-	135[184]	-	135[184]	-	135[184]
Maximum Speed (mph) 130 112 130 112 130 112 129 124 112 129 124 112 129 124 112 129 124 112 129 124 112 129 124 112 129 124 112 129 124 112 129 124 112 129 124 112 129 124 112 129 124 112 129 129 124 112 129 129 124 129	Electric Motor Max Torque (Nm)	-	315	-	315	-	315	-	-	315	-	315	-	315
Public Economy & Emissions- Public Publi	0 - 62 mph (seconds)	9.3	8.8	9.3	8.8	9.8 / 10.0	9.2	9.8 / 10.0	9.8 / 10.0	8.8	9.8 / 10.0	9.2	9.8 / 10.0	9.2
Worldwide Nammonisce Light Low - FC (pr)Option) 8.8 7.9 8.8 7.9 9.4/11.4 8.3 9.6/11.5 7.9 9.6/11.8 8.3 9.5/11/2 8.4 Medium - FC (pr)Option) 6.8 5.4 6.9 5.4 7.4/181 5.4 7.6/8.3 7.6/8.3 7.5 7.6/8.3 5.5 7.6/8.3 9.5 3.0 9.0 7.8/8.3 9.0 9.0 9.0 7.8/9.3 7.0	Maximum Speed (mph)	130	112	130	112	129 / 124	112	129 / 124	129 / 124	112	129 / 124	112	129 / 124	112
Medium - FC (PrOblem) 6.8 5.4 6.9 5.4 7.4 81 5.4 7.6 83 7.4 81 5.4 7.6 83 7.6 83 5.5 7.6 83 7.0 7.5 6.3 7.0 7.5 7.0 7.5 7.0	Worldwide Harmonised Light													
High-FC (1700km) 6.4 5.7 6.4 5.7 6.8 7.3 6.8 7.0 7.5 6.9 7.4 5.7 70.725 6.3 70.725 6.3 20.725 20.7	Low - FC (I/100km)	8.8	7.9	8.8	7.9	9.4 / 11.4	8.3	9.6 / 11.7	9.4 / 11.5	7.9	9.6 / 11.8	8.3	9.5 / 11.7	8.4
Erra High - FC (InDokm) 7.9 8.3 8.0 8.4 8.4 91 8.9 8.6 93 8.4 92 8.4 8.6 93 9.0 8.5 93 9.0	Medium - FC (I/100km)	6.8	5.4	6.9	5.4	7.4 / 8.1	5.4	7.6 / 8.3	7.4 / 8.1	5.4	7.7 / 8.3	5.5	7.6 / 8.3	5.5
Combined -FC (P100km) 73 6.9 7.4 6.9 78 / 87 73 8.0 / 89 7.4 6.9 78 / 87 74 6.9 78 / 87 74 6.9 78 / 87 74 6.9 78 / 87 74 6.9 78 / 87 74 6.9 78 74 6.9 78 / 87 74 6.9 78 / 87 74 6.9 78 / 87 74 6.9 78	High - FC (I/100km)	6.4	5.7	6.4	5.7	6.8 / 7.3	6.3	7.0 / 7.5	6.9 / 7.4	5.7	7.0 / 7.5	6.3	7.0 / 7.5	6.3
Low -FC (mpp) 321 35.8 321 35.8 301/24.8 34.0 294/241 301/24.6 35.8 294/23.9 34.0 297/241 36.6 Medium -FC (mpp) 415 52.3 40.9 52.3 38.2/34.9 52.3 367/34.0 51.4 372/34.0 51.4 High -FC (mpp) 441 49.6 441 49.6 41.5/38.7 44.8 40.4/37.7 40.9/38.2 49.6 40.4/37.7 44.8 Extra High -FC (mpg) 35.8 34.0 35.3 33.6 33.6/31.0 31.7 32.8/30.4 33.6 32.8/30.4 31.4 33.2/30.4 31.4 Combined -FC (mpg) 38.7 40.9 38.2 40.9 36.2/32.5 38.7 35.3/31.7 35.8/32.5 40.9 34.9/31.7 38.2 Fuel Economy & Emissions - New European Driving Cycle (Wight) 44.8 40.9 45.7 35.7 35.7 35.7/31.7 35.8 32.2 40.9 34.7 12.2 12.2 12.2 12.2 12.2 12.	Extra High - FC (I/100km)	7.9	8.3	8.0	8.4	8.4 / 9.1	8.9	8.6 / 9.3	8.4 / 9.2	8.4	8.6 / 9.3	9.0	8.5 / 9.3	9.0
Medium - FC (mpg) 415 52.3 40.9 52.3 38.2/34.9 52.3 37.2/34.0 51.4 37.2/34.0 51.4 High - FC (mpg) 44.1 49.6 44.1 49.6 415/38.7 44.8 40.4/37.7 40.9/38.2 49.6 40.4/37.7 44.8 40.4/37.7	Combined - FC (I/100km)	7.3	6.9	7.4	6.9	7.8 / 8.7	7.3	8.0 / 8.9	7.9 / 8.7	6.9	8.1 / 8.9	7.3	8.0 / 8.9	7.4
High-FC (mpg)	Low - FC (mpg)	32.1	35.8	32.1	35.8	30.1 / 24.8	34.0	29.4 / 24.1	30.1 / 24.6	35.8	29.4 / 23.9	34.0	29.7 / 24.1	33.6
Extra High -FC (mpg) 35.8 34.0 35.3 35.8 34.0 35.3 36.731.0 31.7 32.8/30.4 33.6/30.7 33.6 32.8/30.4 31.4 33.2/30.4 31.4 Combined -FC (mpg) 38.7 40.9 38.2 40.9 36.2/32.5 38.7 35.3/31.7 35.8/32.5 40.9 34.9/31.7 38.7 35.3/31.7 38.2 Eulel Economy & Emissions - New European Driving Cycle (NEDC-Equivalent)* Combined CO ₂ (g/km) 143 120 143 120 151/162 126 151/162 126 151/162 120 151/162 126 126 126 126 126 126 126 126 126	Medium - FC (mpg)	41.5	52.3	40.9	52.3	38.2 / 34.9	52.3	37.2 / 34.0	38.2 / 34.9	52.3	36.7 / 34.0	51.4	37.2 / 34.0	51.4
Combined - FC (mpg) 38.7 40.9 38.2 40.9 36.2 / 32.5 38.7 35.3 / 31.7 35.8 / 32.5 40.9 34.9 / 31.7 38.7 35.3 / 31.7 38.2 FLee Economy & Emissions - New European Driving Cycle (NEO-Equivalent)	High - FC (mpg)	44.1	49.6	44.1	49.6	41.5 / 38.7	44.8	40.4 / 37.7	40.9 / 38.2	49.6	40.4 / 37.7	44.8	40.4 / 37.7	44.8
Fuel Economy & Emissions - New European Driving Cycle (NEOC-Equivalent)	Extra High - FC (mpg)	35.8	34.0	35.3	33.6	33.6 / 31.0	31.7	32.8 / 30.4	33.6 / 30.7	33.6	32.8 / 30.4	31.4	33.2 / 30.4	31.4
New European Driving Cycle (NEDC-Equivalent)* Lombined CO ₂ (g/km) 143 120 143 120 151/162 126 151/162 151/162 120 151/162 126 151/162 120 151/162 126 151/162 120 151/162 126 151/162 126 151/162 120 151/162 126 151/162 120 151/162 126 151/162 126 151/162 120 151/162 126 151/162 120 151/162 126 151/162 126 151/162 126 151/162 126 151/162 126 151/162 126 151/162 126 151/162 126 151/162 126 151/162 126 151/162 126 151/162 126 151/162 126 151/162 126 151/162 126 151/162 126 151/162 126 151/162 126 126 Overall Length (mm) 1855 1855 1855 1855 1855 1855 1855 1855	Combined - FC (mpg)	38.7	40.9	38.2	40.9	36.2 / 32.5	38.7	35.3 / 31.7	35.8 / 32.5	40.9	34.9 / 31.7	38.7	35.3 / 31.7	38.2
Dimensions Coverall Length (mm) 4600 4603 4603 4600 4603 4600 4603 4603 4603 4603 4603 <th< td=""><td>New European Driving Cycle</td><td></td><td></td><td></td><td></td><td></td><td></td><td></td><td></td><td></td><td></td><td></td><td></td><td></td></th<>	New European Driving Cycle													
Overall Length (mm) 4600 4603 4603 4603 4603 4603 4603 4603 4603 4600 4603 4600 4603 4603 4603 4600 4603 4603 4603 4603 4603 4603 4603 4603 4603 4603 4603 4603 4603 4603 4603 4603 4603 </td <td>Combined CO₂ (g/km)</td> <td>143</td> <td>120</td> <td>143</td> <td>120</td> <td>151 / 162</td> <td>126</td> <td>151 / 162</td> <td>151 / 162</td> <td>120</td> <td>151 / 162</td> <td>126</td> <td>151 / 162</td> <td>126</td>	Combined CO ₂ (g/km)	143	120	143	120	151 / 162	126	151 / 162	151 / 162	120	151 / 162	126	151 / 162	126
Overall Width (mm) 1855 1856 1852 1855 1856 <td>Dimensions</td> <td></td>	Dimensions													
Overall Width - including Door Mirrors (mm) 2117.2	Overall Length (mm)	4600	4603	4600	4603	4600	4603	4600	4600	4603	4600	4603	4600	4603
Overall Height at Body - Unladen (mm) 1679 1679 1679 1679 1689	Overall Width (mm)	1855	1855	1855	1855	1855	1855	1855	1855	1855	1855	1855	1855	1855
Wheelbase (mm) 2663 2663 2663 2663 2662	Overall Width - including Door Mirrors (mm)	2117.2	2117.2	2117.2	2117.2	2117.2	2117.2	2117.2	2117.2	2117.2	2117.2	2117.2	2117.2	2117.2
Track Front (mm) 1602 1601 1602 1601 1598 1601 1601 1601 1601 1598 1601 1598 Track Rear (mm) 1630 1630 1630 1630 1629 1	Overall Height at Body - Unladen (mm)	1679	1679	1679	1679	1689	1689	1689	1689	1689	1689	1689	1689	1689
Track Rear (mm) 1630 1630 1630 1630 1629 200 208 200 208	Wheelbase (mm)	2663	2663	2663	2663	2662	2662	2662	2662	2663	2662	2662	2662	2662
Ground Clearance - No Load (mm) 198 190 198 190 208 200 208 208 190 208 200 Maximum Seating Capacity (persons) 5 7 11.4 11.4 11.4 11.4 11.4 11.4 1	Track Front (mm)	1602	1601	1602	1601	1601	1598	1601	1601	1601	1601	1598	1601	1598
Maximum Seating Capacity (persons) 5 5 5 5 5 5 5 7 5 5 7 5 5 Turning Circle - Kerb-to-Kerb (ft/m) 11.4 1	Track Rear (mm)	1630	1630	1630	1630	1629	1629	1629	1629	1630	1629	1629	1629	1629
Turning Circle - Kerb-to-Kerb (ft/m) 11.4 11.4 11.4 11.4 11.4 11.4 11.4 11.	Ground Clearance - No Load (mm)	198	190	198	190	208	200	208	208	190	208	200	208	200
	Maximum Seating Capacity (persons)	5	5	5	5	5	5	7	5	5	7	5	5	5
Steering Wheel Lock to Lock (wheel turns) 2.34 </td <td>Turning Circle - Kerb-to-Kerb (ft/m)</td> <td>11.4</td>	Turning Circle - Kerb-to-Kerb (ft/m)	11.4	11.4	11.4	11.4	11.4	11.4	11.4	11.4	11.4	11.4	11.4	11.4	11.4
	Steering Wheel Lock to Lock (wheel turns)	2.34	2.34	2.34	2.34	2.34	2.34	2.34	2.34	2.34	2.34	2.34	2.34	2.34

	s	S	SE	SE	SE	SE	SE	SR	SR	SR	SR	EX	EX
	1.5 VTEC TURBO 2WD	2.0 i-MMD 2WD	1.5 VTEC TURBO 2WD	2.0 i-MMD 2WD	1.5 VTEC TURBO AWD	2.0 i-MMD AWD	1.5 VTEC TURBO AWD	1.5 VTEC TURBO AWD	2.0 i-MMD 2WD	1.5 VTEC TURBO AWD	2.0 i-MMD AWD	1.5 VTEC TURBO AWD	2.0 i-MMD AWD
Capacity	Manual 5 Seats	eCVT 5 Seats	Manual 5 Seats	eCVT 5 Seats	Man / CVT 5 Seats	eCVT 5 Seats	Man / CVT 7 Seats	Man / CVT 5 Seats	eCVT 5 Seats	Man / CVT 7 Seats	eCVT 5 Seats	Man / CVT 5 Seats	eCVT 5 Seats
Boot Capacity - Rear Seat Up / 3rd Row Seat Up (litres, VDA method)	561	497	561	497	561	497	150	561	497	150	497	561	497
Boot Capacity - Rear Seat Down Load to Window (litres, VDA method)	1123	1064	1123	1064	1123	1064	911	1123	1064	911	1064	1123	1064
Boot Capacity - Rear Seat Down Load to Roof (litres, VDA method)	1756	1697	1756	1697	1756	1697	1509	1756	1697	1509	1697	1638	1638
Boot Capacity - 7 Seats All Up (litres, VDA method)	-	-	-	-	-	-	150	-	-	150	-	-	-
Fuel Tank (litres)	57	57	57	57	57	57	57	57	57	57	57	57	57
Weight*													
Kerb Weight (kg)	1501-1523	1614-1657	1501-1523	1614-1657	1573-1680 / 1598-1705	1672-1726	1573-1680 / 1598-1705	1573-1680 / 1598-1705	1614-1657	1573-1680 / 1598-1705	1672-1726	1573-1642 / 1598-1705	1672-1726
Maximum Permissible Weight (kg)	2150	2240	2150	2240	2150 / 2350	2275	2350	2150 / 2350	2240	2350	2275	2150 / 2350	2275
Payload (kg)	627-649	583-626	627-649	583-626	470-577 / 645-752	549-603	670-777 / 645-752	470-577 / 645-752	583-626	670-777 / 645-752	549-603	508-577 / 645-752	549-603
Maximum Permissible Axle Weight - Front and Rear (kg)	1150-1100	1150-1150	1150-1100	1150-1150	1150-1300	1150-1150	1150-1300	1150-1300	1150-1150	1150-1300	1150-1150	1150-1300	1150-1150
Maximum Towing Weight Braked (kg)	2000	750	2000	750	2000 / 1500	750	1800 / 1500	2000 / 1500	750	1800 / 1500	750	2000 / 1500	750
Maximum Towing Weight Unbraked (kg)	600	600	600	600	600	600	600	600	600	600	600	600	600
Maximum Trailer Nose Weight (kg)	100	100	100	100	100	100	100	100	100	100	100	100	100
Maximum Roof Load (kg)	75	75	75	75	75	75	75	75	75	75	75	75	75
Safety													
Driver SRS Airbag	•	•	•	•	•	•	•	•	•	+	•	•	•
Passenger SRS Airbag with Cut Off Switch	•	•	•	•	•	•	•	•	•	•	•	•	•
Side Airbags (Front)	•	•	•	•	•	•	•	•	•	•	•	•	•
Side Curtain Airbags (Front and Rear)	•	•	•	•	•	•	•	•	•	•	•	•	•
Whiplash Lessening Front Headrests	•	•	•	•	•	•	•	•	•	•	•	•	•
ABS (Anti-Lock Braking System)	•	•	•	•	•	•	•	•	•	•	•	•	•
Electronic Brakeforce Distribution	•	•	•	•	•	•	•	•	•	•	•	•	•
Brake Assist	•	•	•	•	•	•	•	•	•	•	•	•	•
Vehicle Stability Assist	•	•	•	•	•	•	•	•	•	•	•	•	•
Trailer Stability Assist	•	-	•	-	•	-	•	•	-	•	-	•	-
Front Seat Belts with 2 Stage Emergency Locking Retractor	•	•	•	•	•	•	•	•	•	•	•	•	•
Rear Seat Belts with Emergency Locking Retractor	•	•	•	•	•	•	•	•	•	•	•	•	•
ISOFix Points	•	•	•	•	•	•	•	•	•	•	•	•	•
Deflation Warning System	•	•	•	•	•	•	•	•	•	•	•	•	•
Hill Start Assist	•	•	•	•	•	•	٠	•	•	•	•	•	•
Emergency Stop Signal	•	•	•	•	•	•	٠	•	•	•	•	•	•
Agile Handling Assist	•	•	•	•	•	•	•	•	•	•	•	•	•
Collision Mitigation Braking System	•	•	•	•	•	•	•	•	•	•	•	•	•
Forward Collision Warning	•	•	•	•	•	•	•	•	•	•	•	•	•
Lane Keep Assist System	•	•	•	•	•	•	•	•	•	•	•	•	•
Lane Departure Warning	•	•	•	•	•	•	•	•	•	•	•	•	•

◆ Standard - Not available

'The fuel consumption you achieve under real life driving conditions and CO₂ produced will depend upon a number of factors including the accessories fitted after registration, variations in driving styles, weather conditions and vehicle load. Figures stated are based on a standardised test cycle and may not reflect real world driving, therefore they should be used for comparison purposes only. Customers should only compare vehicles tested to the same technical procedures. There is a new test for fuel consumption and CO₂ figures. The CO₂ figures shown however, are based on the outgoing test cycle and will be used to calculate vehicle tax on first registration. You can find out more about the changes bought in by WLTP at http://wltpfacts.eu/.

*Maximum towing weights are based on a 12% gradient and are tested in accordance with EU Regulations.

Select Cond		S	S	SE	SE	SE	SE	SE	SR	SR	SR	SR	EX	EX
Salety Coard Salety Salet				1.5 VTEC				1.5 VTEC						
No. Copportive Mitypition 1	Safety Contd	TURBO 2WD	2WD	TURBO 2WD	2WD	TURBO AWD	AWD	TURBO AWD	TURBO AWD	2WD	TURBO AWD	AWD	TURBO AWD	AWD
Intelligent Speed Limiter Adaptive Cubic Control Adaptive Cubic Cub														
Adeptine Control (mining and Agreemy Cultier Control)														
Interligent Againty Cruster Control of State (Transcriptor Control of State (Transcriptor Control of State (Transcriptor State		•	•	•	•	•	•	•	•	•	•	•	•	•
Low Speed Following		•	•	•	•	•	•	•	•	•	•	•	•	•
Black Specific Microwalton Incit.	Traffic Sign Recognition System	•	•	•	•	•	•	•	•	•	•	•	•	•
Cross Tatif Monitor Finengespor Call (E-Call)		-	•	-	•	-/•	•	-/•	-/ •	•	-/•	•	-/•	•
Security		-	-	-	-	-	-	-	•	•	•	•	•	•
Immobiliser System	Emergency Call (E-Call)	•	•	•	•	•	•	•	•	•	•	•	•	•
Security Alams System	Security													
Super Locking	Immobiliser System	•	•	•	•	•	•	•	•	•	•	•	•	•
Super Locking	Security Alarm System	•	•	•	•	•	•	•	•	•	•	•	•	•
Remote Central Locking with 2 Jack Krinfe Keys	Ultrasonic Sensor and Tilt Sensor	•	•	•	•	•	•	•	•	•	•	•	•	•
Smart Entry & Start Tonneau Cover	Super Locking	•	•	•	•	•	•	•	•	•	•	•	•	•
Tomeau Cover	Remote Central Locking with 2 Jack Knife Keys	•	-	•	-	•	-	•	-	-	-	-	-	-
Tomeau Cover	Smart Entry & Start	-	•	-	•	-	•	-	•	•	•	•	•	•
Fabric Interior Trim		•	•	•	•	•	•	-	•	•	-	•	•	•
Fabric Interior	Interior Trim													
Leather Upholstery														
Silver Door Handles			•											
Leather Steering Wheel			-							•				
Leather Shift Knob	Silver Door Handles	•	•	•	•	•	•	•	•	•	•	•	•	•
Heated Steering Wheel	Leather Steering Wheel	-	-	•	•	•	•	•	•	•	•	•	•	•
Instrument Panel Garnish - Wood Style	Leather Shift Knob	-	-	•	-	•	-	•	•	-	•	-	•	-
Function & Technology ECON Mode	Heated Steering Wheel	-	-	-	-	-	-	-	-	-	-	-	•	•
ECON Mode	Instrument Panel Garnish - Wood Style	•	•	•	•	•	•	•	•	•	•	•	•	•
Intelligent Multi Info Display Image: Comfort & Convenience Image: C	Function & Technology													
Head-up Display -	ECON Mode	•	•	•	•	•	•	•	•	•	•	•	•	•
Shift Indicator Light	Intelligent Multi Info Display	•	•	•	•	•	•	•	•	•	•	•	•	•
Electric Power Steering	Head-up Display	-	-	-	-	-	-	-	-	-	-	-	•	•
Electronic Parking Brake with Automatic Brake Hold Idle Stop + - + + + + + + + + + - + - + - + + - + + - + + - + + - + + - + + + - + + + - + + + + - +	Shift Indicator Light	•	-	•	-	•	-	•	•	-	•	-	•	-
Brake Hold Idle Stop -	Electric Power Steering	•	•		•		•		•	•	•	•	•	•
Brake Hold Itdle Stop	Electronic Parking Brake with Automatic	•	•	•	•	•	•	•	•	•	•	•	•	•
Comfort & Convenience		•	-	•	-	♦ / -	-	♦ / -	* / -	-	• / -	-	• / -	-
		-	•	-	•	-/•	•	-/•	-/ •	•	-/•	•	-/•	•
20.000	Comfort & Convenience													
Climate Control Auto A/C	Climate Control Auto A/C	•	•	-	-	-	-	-	-	-	-	-	-	-
Climate Control Dual Auto A/C + + + + + + + + + + + + + + + + +	Climate Control Dual Auto A/C	-	-	•	•	•	•	•	•	•	•	•	•	•
Rear A/C Vent * <	Rear A/C Vent	•	•	•	•	•	•	•	•	•	•	•	•	•
Rain Sensing Auto Wipers + + + + + + + + + + + + + + + + +	Rain Sensing Auto Wipers	-	-	•	•	•	•	•	•	•	•	•	•	•
Dusk Sensing Auto Lights	Dusk Sensing Auto Lights	•	•	•	•	•	•	•	•	•	•	•	•	•
De-Icer For Windscreen Wipers + + + + + + + + + + + + +	De-Icer For Windscreen Wipers	-	-	-	-	-	-	-	•	•	•	•	•	•

	S	S	SE	SE	SE	SE	SE	SR	SR	SR	SR	EX	EX
	1.5 VTEC TURBO 2WD	2.0 i-MMD 2WD	1.5 VTEC TURBO 2WD	2.0 i-MMD 2WD	1.5 VTEC TURBO AWD	2.0 i-MMD AWD	1.5 VTEC TURBO AWD	1.5 VTEC TURBO AWD	2.0 i-MMD 2WD	1.5 VTEC TURBO AWD	2.0 i-MMD AWD	1.5 VTEC TURBO AWD	2.0 i-MMD AWD
Comfort & Convenience Contd	Manual 5 Seats	eCVT 5 Seats	Manual 5 Seats	eCVT 5 Seats	Man / CVT 5 Seats	eCVT 5 Seats	Man / CVT 7 Seats	Man / CVT 5 Seats	eCVT 5 Seats	Man / CVT 7 Seats	eCVT 5 Seats	Man / CVT 5 Seats	eCVT 5 Seats
Auto Dim Rear View Mirror	-	-	•	•	•	•	•	•	•	•	•	•	•
Parking Sensors (Front and Rear)	-	-	•	•	•	•	•	•	•	•	•	•	•
Rear View Camera	-	-	•	•	•	•	•	•	•	•	•	•	•
One Touch Power Windows (Front and Rear)	•	•	•	•	•	•	•	•	•	•	•	•	•
Remote Power Window (Key Fob Operation)	•	•	•	•	•	•	•	•	•	•	•	•	•
Tilt and Telescopic Steering Wheel	•	•	•	•	•	•	•	•	•	•	•	•	•
Aspheric Door Mirror	•	•	•	•	•	•	•	•	•	•	•	•	•
Electric Adjustable and Heated Door Mirrors	•	•	•	•	•	•	•	•	•	•	•	•	•
Electrically Retractable Door Mirrors	-	-	•	•	•	•	•	•	•	•	•	•	•
Exterior Mirror Tilt for Reverse	-	-	•	•	•	•	•	•	•	•	•	•	•
Driver and Front Passenger Seat Armrest	•	•	•	•	•	•	•	•	•	•	•	•	•
Rear Seat Centre Armrest	•	•	•	•	•	•	•	•	•	•	•	•	•
Sunvisor Vanity Mirrors	•	•	•	•	•	•	•	•	•	•	•	•	•
Illumination for Sunvisor Vanity Mirrors	-	-	•	•	•	•	•	•	•	•	•	•	•
Sunglasses Box	•	•	-	-	-	-	-	-	-	-	-	-	-
Sunglasses Box with Conversation Mirror	-	-	•	•	•	•	•	•	•	•	•	•	•
Accessory Socket (Front)	•	•	•	•	•	•	•	•	•	•	•	•	•
Accessory Socket (Centre Console)	•	•	•	•	•	•	•	•	•	•	•	•	•
Accessory Socket (Boot)	•	•	•	•	•	•	•	•	•	•	•	•	•
Hands Free Access Power Tailgate	-	-	-	-	-	-	-	-	-	-	-	•	•
Cargo Net Hook	•	•	•	•	•	•	•	•	•	•	•	•	•
Driver Seat Manual Height Adjustment	•	•	•	•	•	•	•	•	•	•	•	-	-
Driver Seat Power Adjust (8 Way) with Driver Memory	-	-	-	-	-	-	-	-	-	-	-	•	•
Driver Seat Power Lumbar Support	•	•	•	•	•	•	•	•	•	•	•	•	•
Driver and Passenger Seat Back Pocket	•	•	•	•	•	•	•	•	•	•	•	•	•
Passenger Seat Manual Height Adjustment	-	-	-	-	-	-	-	•	•	•	•	•	•
Passenger Seat Power Lumbar Support	-	-	-	-	-	-	-	•	•	•	•	•	•
Heated Seats (Front)	-	-	-	-	-	-	-	•	•	•	•	•	•
Heated Seats (Rear)	-	-	-	-	-	-	-	-	-	-	-	•	•
60/40 Split Fold Rear Seats with One Motion Fold Down	•	•	•	•	•	•	•	•	•	•	•	•	•
Interior Lights													
Map Light (Front)	•	•	•	•	•	•	•	•	•	•	•	•	•
Rear Reading Light	•	•	•	•	•	•	•	•	•	•	•	•	•
Boot Light	•	•	•	•	•	•	•	•	•	•	•	•	•
Glove Box Light	-	-	•	•	•	•	•	•	•	•	•	•	•
Courtesy Light	•	•	•	•	•	•	•	•	•	•	•	•	•
Ambient Light (Roof)	-	-	-	-	-	-	-	-	-	-	-	•	•
Ambient Light (Driver/Passenger Footwell and Door Handles)	-	-	-	-	-	-	-	•	•	•	•	•	•

[◆] Standard - Not available

51

	S	S	SE	SE	SE	SE	SE	SR	SR	SR	SR	EX	EX
Audio & Communications	1.5 VTEC TURBO 2WD Manual 5 Seats	2.0 i-MMD 2WD eCVT 5 Seats	1.5 VTEC TURBO 2WD Manual 5 Seats	2.0 i-MMD 2WD eCVT 5 Seats	1.5 VTEC TURBO AWD Man / CVT 5 Seats	2.0 i-MMD AWD eCVT 5 Seats	1.5 VTEC TURBO AWD Man / CVT 7 Seats	1.5 VTEC TURBO AWD Man / CVT 5 Seats	2.0 i-MMD 2WD eCVT 5 Seats	1.5 VTEC TURBO AWD Man / CVT 7 Seats	2.0 i-MMD AWD eCVT 5 Seats	1.5 VTEC TURBO AWD Man / CVT 5 Seats	2.0 i-MMD AWD eCVT 5 Seats
5" Monitor Audio including DAB Digital Radio	•	•	-	-	-	-	-	-	-	-	-	-	-
Honda CONNECT with Garmin Navigation (7" Touchscreen, AM/FM/DAB Digital Radio, Apple CarPlay, Android Auto", Internet Radio, Aha" App Integration, Internet Browsing)*	-	-	•	•	•	•	•	•	•	•	•	•	•
1x USB Front [∆]	•	•	-	-	-	-	-	-	-	-	-	-	-
2x USB Front [△]	-	-	•	•	•	•	•	•	•	•	•	•	•
2x USB Rear Charge Only ^a	-	-	•	•	•	•	•	•	•	•	•	•	•
8 Speakers	•	•	-	-	-	-	•	-	-	•	-	-	-
9 Speakers (including Subwoofer)	-	-	•	•	•	•	-	•	•	-	•	•	•
Bluetooth™ Hands Free Telephone	•	•	•	•	•	•	•	•	•	•	•	•	•
Steering Wheel Remote Audio Controls	•	•	•	•	•	•	•	•	•	•	•	•	•
Exterior													
Roof Rails	-	-	-	-	-	-	-	•	•	•	•	•	•
Body Colour Exterior Door Handles	•	•	•	•	•	•	•	•	•	•	•	•	•
Panorama Glass Roof (Opening)	-	-	-	-	-	-	-	-	-	-	-	•	•
Privacy Glass	-	-	-	-	-	-	-	•	•	•	•	•	•
Shark Fin Antenna	•	•	•	•	•	•	•	•	•	•	•	•	•
Tailgate Spoiler	•	•	•	•	•	•	•	•	•	•	•	•	•
Exterior Lights													
LED Headlights	•	•	٠	•	•	•	•	•	•	•	•	•	•
Active Cornering Lights	-	-	-	-	-	-	-	•	•	•	•	•	•
High Beam Support System	•	•	•	•	•	•	•	•	•	•	•	•	•
Halogen Front Fog Lights	-	-	•	-	•	-	•	-	-	-	-	-	-
LED Front Fog Lights	-	•	-	•	-	•	-	•	•	•	•	•	•
LED Rear Light Cluster	•	•	•	•	•	•	•	•	•	•	•	•	•
LED Daytime Running Lights	•	•	•	•	•	•	•	•	•	•	•	•	•
Headlight Auto On/Off Timer (Coming Home/Leaving Home Function)	•	•	•	•	•	•	•	•	•	•	•	•	•
Wheels													
17" Alloy Wheels	•	-	-	-	-	-	-	-	-	-	-	-	-
18" Alloy Wheels	-	•	•	•	•	•	•	•	•	•	•	-	•
19" Alloy Wheels	-	-	-	-	-	-	-	-	-	-	-	•	-
Spare Temper Tyre	•	-	•	-	•	-	•	•	-	•	-	•	-
Tyre Repair Kit	-	•	-	•	-	•	-	-	•	-	•	-	•

◆ Standard - Not available

"Connectivity for Aha" app (including internet radio) and for internet browsing is through WiFi tethering or Mobile WiFi Router. Data usage and roaming charges may result from using applications on Honda CONNECT. We recommend you check your mobile phone subscribed package. Internet browsing function can only be used when the car is stationary. Only iPhone 5 or newer versions with iOS 8.4 or later are compatible with Apple CarPlay. Apple CarPlay features, applications and services may not be available in all areas and are subject to change. To use Android Auto", you need to download the Android Auto" app from Google Play" to your smartphone. Only Android 5.0 (Iollipop) or later version are compatible with Android Auto". Android Auto" availability is subject to change and may vary based on geographical location. Elegance is available without Garmin satellite navigation.

Apple CarPlay is a trademark of Apple Inc., registered in the U.S. and other countries.

			EMISSIONS - WLTP* ED RANGE	FUEL ECONOMY & EMISSIONS - (NEDC-EQUIVALENT)* COMBINED RANGE
Optional Pack	Available Grades	MPG	I/100km	G/KM
Aero Pack (Petrol)	All 1.5T Petrol	31.4 - 38.2	9.0 - 7.4	162 - 143
Aero Pack (Petrol) & 18" CR1801 Complete Alloy Wheels	All 1.5T Petrol - (Excluding EX)	31.4 - 38.2	9.0 - 7.4	162 - 143
Aero Pack (Petrol) & 19" CR1901 Complete Alloy Wheels	All 1.5T Petrol - (Excluding 7 Seat grades)	31.7 - 38.2	8.9 - 7.4	162 - 143
Aero Pack (Petrol) & Detachable Tow Bar Kit	All 1.5T Petrol	31.4 - 38.2	9.0 - 7.4	162 - 143
Aero Pack (Petrol) & Retractable Tow Bar Kit	All 1.5T Petrol	31.4 - 38.2	9.0 - 7.4	162 - 143
Aero Pack (Petrol) & Illumination Pack	SE AWD 1.5T Petrol Manual/CVT SE 7 Seat AWD 1.5T Petrol Manual/CVT EX AWD 1.5T Petrol Manual	31.7 - 35.8	8.9 - 7.9	162 - 151
Aero Pack (Petrol) & Silver Interior Panels	All 1.5T Petrol	31.4 - 38.2	9.0 - 7.4	162 - 143
Aero Pack (Hybrid)	All Hybrid eCVT	37.7 - 40.4	7.5 - 7.0	126 - 120
Aero Pack (Hybrid) & 18" CR1801 Complete Alloy Wheels	All Hybrid eCVT	37.7 - 40.4	7.5 - 7.0	126 - 120
Aero Pack (Hybrid) & 19" CR1901 Complete Alloy Wheels	Hybrid eCVT - AWD ONLY	37.7 - 38.2	7.5 - 7.4	126
Aero Pack (Hybrid) & Detachable Tow Bar Kit	All Hybrid eCVT	37.7 - 40.4	7.5 - 7.0	126 - 120
Aero Pack (Hybrid) & Retractable Tow Bar Kit	All Hybrid eCVT	37.7 - 40.4	7.5 - 7.0	126 - 120
Illumination Pack	All 1.5T Petrol - (Excluding SR and EX) S 2WD Hybrid eCVT SE 2WD/AWD Hybrid eCVT	31.7 - 40.9	8.9 - 6.9	162 - 120
Illumination Pack & 18" CR1801 Complete Alloy Wheels	All 1.5T Petrol - (Excluding SR and EX grades) S 2WD Hybrid eCVT SE 2WD/AWD Hybrid eCVT	31.7 - 40.9	8.9 - 6.9	162 -120
Illumination Pack & 19" CR1901 Complete Alloy Wheels	All 1.5T Petrol - (Excluding SR, EX and 7 Seat grades) SE AWD Hybrid eCVT	31.7 - 38.7	8.9 - 7.3	162 - 126
Illumination Pack & Silver Interior Panels	All S and SE - (Hybrid and Petrol)	31.7 - 40.9	8.9 - 6.9	162 - 120
Premium Pack	All 1.5T Petrol All Hybrid eCVT	31.7 - 40.9	8.9 - 6.9	162 - 120
Premium Pack & 18" CR1801 Complete Alloy Wheels	All 1.5T Petrol - (Excluding EX) Hybrid eCVT	31.7 - 40.9	8.9 - 6.9	162 - 120
Premium Pack & 19" CR1901 Complete Alloy Wheels	All 1.5T Petrol - (Excluding 7 Seat grades) All Hybrid eCVT - AWD only	31.7 - 38.2	8.9 - 7.4	162 - 126
Premium Pack & Detachable Tow Bar Kit	All 1.5T Petrol All Hybrid eCVT	31.4 - 40.9	9.0 - 6.9	126 - 120

To see the fuel consumption and CO₂ emissions figures for your exact vehicle including its options, please visit honda.co.uk.





[△]A USB flash drive of 256 MB or higher is recommended and some devices may not be compatible.

			EMISSIONS - WLTP*	FUEL ECONOMY & EMISSIONS - (NEDC-EQUIVALENT)* COMBINED RANGE
Optional Pack	Available Grades	MPG	I/100km	G/KM
Premium Pack & Retractable Tow Bar Kit (Petrol)	All 1.5T Petrol	31.4 - 38.2	9.0 - 7.4	162 - 143
Premium Pack & Silver Interior Panels	All 1.5T Petrol All Hybrid eCVT	31.7 - 40.9	8.9 - 6.9	162 - 120
Detachable Tow Bar Kit	All 1.5T Petrol All Hybrid eCVT	31.4 - 40.9	9.0 - 6.9	162 - 120
Detachable Tow Bar Kit & 18" CR1801 Complete Alloy Wheels	All 1.5T Petrol - (Excluding EX) All Hybrid eCVT	31.4 - 40.9	9.0 - 6.9	162 -120
Detachable Tow Bar Kit & 19" CR1901 Complete Alloy Wheels	All 1.5T Petrol - (Excluding 7 Seat grades) Hybrid eCVT - AWD only	31.7 - 38.2	8.9 - 7.4	162 - 126
Detachable Tow Bar Kit & Silver Interior Panels	All 1.5T Petrol All Hybrid eCVT	31.4 - 40.9	9.0 - 6.9	162 - 120
Retractable Tow Bar Kit (Petrol)	All 1.5T Petrol	31.4 - 38.2	9.0 - 7.4	162 - 143
Retractable Tow Bar Kit (Petrol) & 18" CR1801 Complete Alloy Wheels	All 1.5T Petrol - (Excluding EX)	31.4 - 38.2	9.0 - 7.4	162 - 143
Retractable Tow Bar Kit (Petrol) & 19" CR1901 Complete Alloy Wheels	All 1.5T Petrol - (Excluding 7 Seat grades)	31.4 - 38.2	9.0 - 7.4	162 - 143
Retractable Tow Bar Kit (Petrol) & Silver Interior Panels	All 1.5T Petrol	31.4 - 40.9	9.0 - 6.9	162 - 120
Retractable Tow Bar Kit (Hybrid) & Silver Interior Panels	All Hybrid eCVT	31.4 - 40.9	9.0 - 6.9	162 - 120
Retractable Tow Bar Kit (Hybrid)	All Hybrid eCVT	37.7 - 40.9	7.5 - 6.9	126 - 120
Retractable Tow Bar Kit (Hybrid) & 18" CR1801 Complete Alloy Wheels	All Hybrid eCVT	37.7 - 40.9	7.5 - 6.9	126 - 120
Retractable Tow Bar Kit (Hybrid) & 19" CR1901 Complete Alloy Wheels	Hybrid eCVT - AWD ONLY	37.7 - 38.2	7.5 - 7.4	126
Retractable Tow Bar Kit (Hybrid) & Premium Pack	All Hybrid eCVT	37.7 - 40.9	7.5 - 6.9	126 - 120
18" CR1801 Complete Alloy Wheels	All 1.5T Petrol (Excluding EX) All Hybrid eCVT	31.7 - 40.9	8.9 - 6.9	162 - 120
18" CR1801 Complete Alloy Wheels & Silver Interior Panels	All 1.5T Petrol - (Excluding EX) All Hybrid eCVT	31.7 - 40.9	8.9 - 6.9	162 - 120
19" CR1901 Complete Alloy Wheels	All 1.5T Petrol (Excluding 7 Seat grades) Hybrid eCVT - AWD only	31.7 - 38.7	8.9 - 7.3	162 - 126
19" CR1901 Complete Alloy Wheels & Silver Interior Panels	S 2WD 1.5T Petrol Manual SE 2WD/AWD 1.5T Petrol Manual SE AWD 1.5T Petrol CVT SR AWD 1.5T Petrol Manual/CVT Hybrid eCVT - AWD only	32.5 - 38.7	8.7 - 7.3	162 - 126
Silver Interior Panels	All 1.5T Petrol All Hybrid eCVT	31.7 - 40.9	8.9 - 6.9	162 - 120
Silver Interior Panels & Aero Pack (Hybrid)	All Hybrid eCVT	37.7 - 40.4	7.5 - 7.0	126 - 120
Style Pack (Petrol)	All 1.5T Petrol	31.7 - 38.7	8.9 - 7.3	162 - 143
Style Pack (Petrol) & 18" CR1801 Complete Alloy Wheels	All 1.5T Petrol - (Excluding EX)	31.4 - 38.2	9.0 - 7.4	162 - 143
Style Pack (Petrol) & 19" CR1901 Complete Alloy Wheels	All 1.5T Petrol - (Excluding EX and 7 seat grades)	32.1 - 38.2	8.8 - 7.4	162 - 143

			EMISSIONS - WLTP* ED RANGE	FUEL ECONOMY & EMISSIONS - (NEDC-EQUIVALENT)* COMBINED RANGE		
Optional Pack	Available Grades	MPG	I/100km	G/KM		
Style Pack (Petrol) & Detachable Tow Bar Kit	All 1.5T Petrol	31.4 - 38.2	9.0 - 7.4	162 - 143		
Style Pack (Petrol) & Retractable Tow Bar Kit (Petrol)	All 1.5T Petrol	31.4 - 38.2	9.0 - 7.4	162 - 143		
Style Pack (Petrol) & Illumination Pack	All 1.5T Petrol - (Excluding SR, SR 7 seat and EX grades)	31.7 - 38.2	8.9 - 7.4	162 - 143		
Style Pack & Silver Interior Panels (Petrol)	All 1.5T Petrol	31.7 - 38.2	8.9 - 7.4	162 - 143		
Style Pack & Silver Interior Panels (Petrol) & Detachable Tow Bar Kit	All 1.5T Petrol	31.4 - 38.2	9.0 - 7.4	162 - 143		
Style Pack & Silver Interior Panels (Petrol) & Retractable Tow Bar Kit	All 1.5T Petrol	31.4 - 37.7	9.0 - 7.5	162 - 143		
Style Pack & Silver Interior Panels (Petrol) & 18" CR1801 Complete Alloy Wheels	All 1.5T Petrol - (Excluding EX)	31.7 - 38.7	8.9 - 7.3	162 - 143		
Style Pack & Silver Interior Panels (Petrol) & 19" CR1901 Complete Alloy Wheels	All 1.5T Petrol - (Excluding EX and 7 seat grades)	32.1 - 38.2	8.8 - 7.4	162 - 143		
Style Pack & Silver Interior Panels (Petrol) & Illumination Pack	All 1.5T Petrol - (Excluding SR, SR 7 seat and EX grades)	31.7 - 38.2	8.9 - 7.4	162 - 143		
Style Pack & Silver Interior Panels (Petrol) & Premium Pack	All 1.5T Petrol	31.7 - 38.2	8.9 - 7.4	162 - 143		
Style Pack (Hybrid)	All Hybrid eCVT	38.2 - 40.9	7.4 - 6.9	126 - 120		
Style Pack (Hybrid) & 18" CR1801 Complete Alloy Wheels	All Hybrid eCVT	38.2 - 40.9	7.4 - 6.9	126 - 120		
Style Pack (Hybrid) & 19" CR1901 Complete Alloy Wheels	Hybrid eCVT - AWD ONLY	38.2 - 38.7	7.4 - 7.3	126		
Style Pack (Hybrid) & Detachable Tow Bar Kit	All Hybrid eCVT	37.7 - 40.9	7.5 - 6.9	126 - 120		
Style Pack (Hybrid) & Retractable Tow Bar Kit (Hybrid)	All Hybrid eCVT	37.7 - 40.9	7.5 - 6.9	126 - 120		
Style Pack (Hybrid) & Illumination Pack	S 2WD Hybrid eCVT SE 2WD/AWD Hybrid eCVT	38.7 - 40.9	7.3 - 6.9	126 - 120		
Style Pack & Silver Interior Panels (Hybrid)	All Hybrid eCVT	38.2 - 40.9	7.4 - 6.9	126 - 120		
Style Pack & Silver Interior Panels (Hybrid) & 18" CR1801 Complete Alloy Wheels	All Hybrid eCVT	38.2 - 40.9	7.4 - 6.9	126 - 120		
Style Pack & Silver Interior Panels (Hybrid) & 19" CR1901 Complete Alloy Wheels	Hybrid eCVT - AWD ONLY	38.2 - 38.7	7.4 - 7.3	120		
Style Pack & Silver Interior Panels (Hybrid) & Detachable Tow Bar Kit	All Hybrid eCVT	37.7 - 40.9	7.5 - 6.9	126 - 120		
Style Pack & Silver Interior Panels (Hybrid) & Premium Pack	All Hybrid eCVT	38.2 - 40.9	7.4 - 6.9	126 - 120		
Style Pack & Silver Interior Panels (Hybrid) & Illumination Pack	S 2WD Hybrid eCVT SE 2WD/AWD Hybrid eCVT	38.7 - 40.9	7.3 - 6.9	126 - 120		
Style Pack (Hybrid) & Premium Pack	All Hybrid eCVT	38.2 - 40.9	7.4 - 6.9	126 - 120		
Style Pack (Petrol) & Premium Pack	All 1.5T Petrol	31.7 - 38.2	8.9 - 7.4	162 - 143		

To see the fuel consumption and CO₂ emissions figures for your exact vehicle including its options, please visit honda.co.uk.







